Installation Instructions - KRYPTON - SUSPENDED

SAFETY NOTES

- The electrical connection may be set up by suitably trained and qualified authorised personal only.
- Never work when voltage is present on the luminaire.
 WARNING Risk of electric shock!!



- Attention! do not touch the LEDS, this avoids ESD damage.
- LED module **risk group one**; in case of malfunctions with the led module, please contact Light Culture.


Important information regarding electronic control gear (ECG)

- Interface to the neutral conductor in a three-phase system may result in surge-related damage in the lighting installation. Only open neutral conductor-disconnect terminal when disconnected from power supply and close prior to switching back on.
- The maximum admissible ambient temperature t25°c of the luminaire may not be exceeded. Surpassing that temperature reduces the service life and in extreme cases, poses risk of early failure.
- Use mains cables for control inputs of dimmable ECG (1...10V,DALI,etc.) which are rated for 230v.

Intended use

Offices, meeting and board rooms, breakout spaces, receptions, museums, retail and gymnasiums.



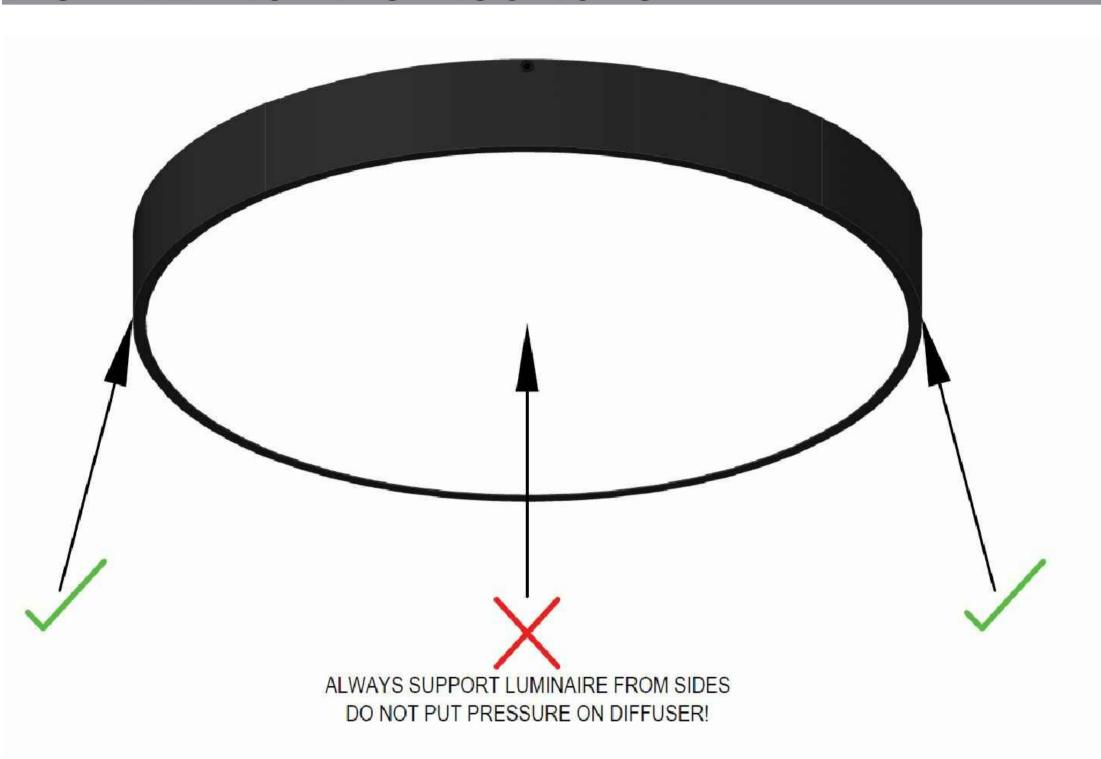


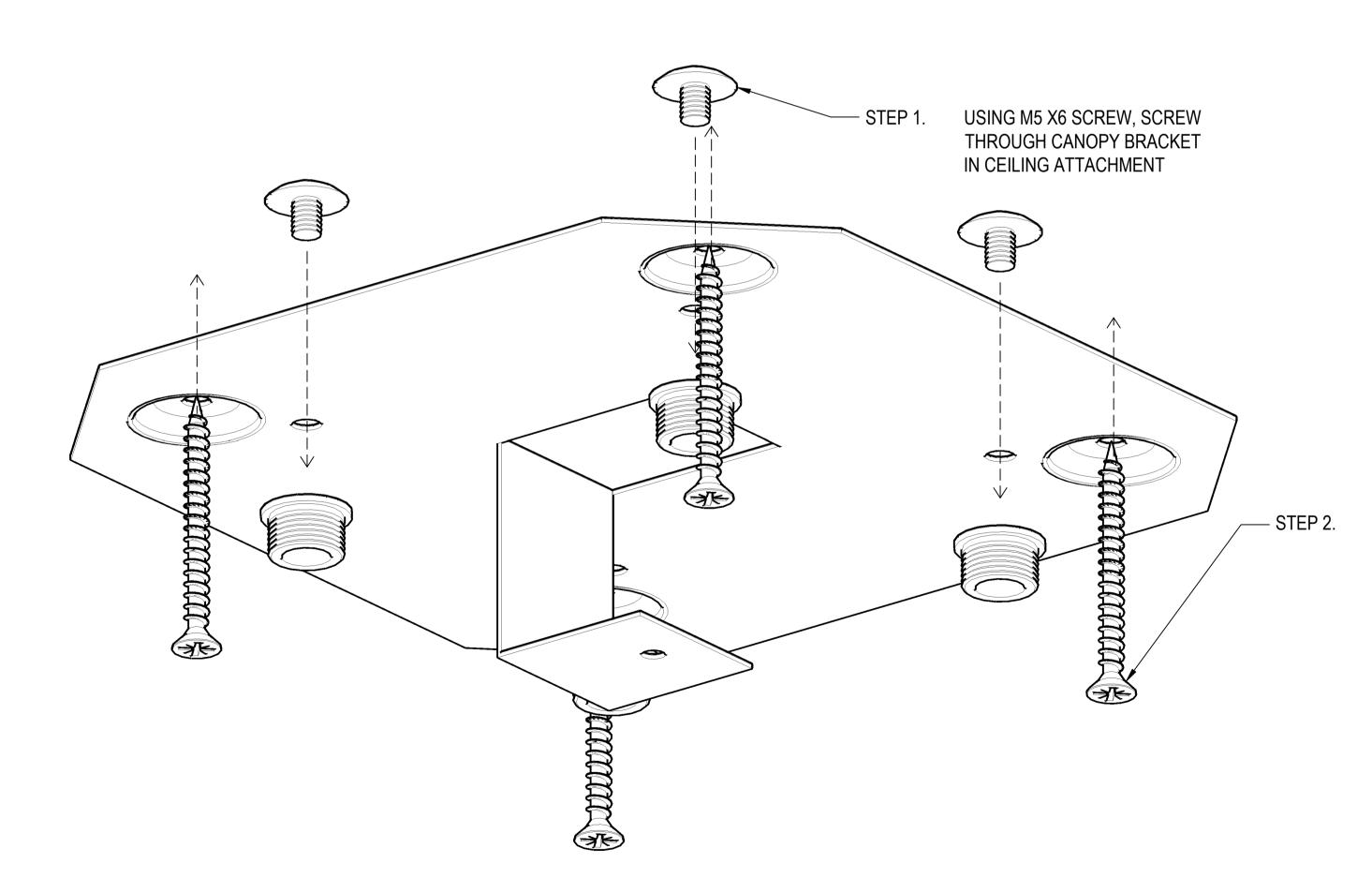
Two person Installation





INSTALLATION INSTRUCTIONS





USING GENERIC TIMBER SCREWS, SCREW INTO CEILING, NOTE: USE CORRECT CEILING SCREWS FOR TYPE OF CEILING. FITTING SHOULD BE SCREWED INTO TIMBERS IN THE CEILING (SCREWS NOT SUPPLIED)



INSTALLATION INSTRUCTIONS

